Poster 89

## **Combining DNA Evidence for Greater Match Information**

Dr. Mark W. Perlin, Cybergenetics, Pittsburgh, PA USA

**DNA Swabs** 

## ABSTRACT

Most fields of scientific enquiry routinely combine data from multiple experiments. These experiments can be repetitions drawn from one item or involve different items entirely. The motivation is to elicit maximal information from an experimental design. The statistical mechanism is the joint likelihood function.

A likelihood function mathematically quantifies how well alternative hypotheses explain a fixed data result. A joint likelihood function assesses these hypotheses on multiple data items simultaneously. Typically, the data are drawn from independent experiments. Therefore the joint likelihood simply multiplies together the likelihoods from separate experiments, jointly conditioned on a particular explanatory hypothesis.

In forensic DNA science, human data interpretation is usually performed on data derived from only a single item. This practice is a consequence of thresholding quantitative peak height data into all-or-none qualitative allele possibilities, in order to simplify human review. Combining profiles after interpretation for "consensus" has little statistical foundation

Quantitative computer interpretation, however, does not share these artificial limitations. It is therefore natural to mathematically preserve identification information by inferring a genotype using a joint likelihood function, examining all the independent data simultaneously.

This poster describes the joint interpretation of DNA evidence. We show how likelihood functions can be used to rigorously explain DNA evidence and how joint likelihood functions can combine evidence. We present data that shows how the number of assumed contributors affects the inferred result, and why appropriately constructed likelihood ratios cannot overstate the inferred DNA match information. We illustrate these concepts on representative DNA mixture cases and experiments

(Work done in collaboration with Matthew Greenhalgh of Orchid Cellmark in Abingdon, United Kingdom.)





Row 1. A handgun was swabbed in four locations, with each item amplified twice, yielding eight DNA data injections. Human mixture review did not infer any result for the minor contributor Row 2. In a quantitative likelihood function, the computer

must explain the observed peak heights. With uncertainty, the inferred genotype is a probability distribution over allele pairs. A joint likelihood function examines multiple data items, inferring genotypes that best explain all the observed evidence. Using more data reduces uncertainty, which sharpens the probability distribution and produces a higher likelihood ratio (LR).


Row 3. Using all four data items, the computer inferred a unique genotype for the minor contributor. Jointly examining more data vielded more log(LR) identification information. While from just a single item the TrueAllele® computer could infer a useful LR of a hundred million, its joint interpretation using all the data gave a LR over a trillion (the full random match probability).

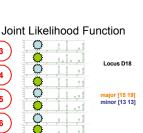
## Quantitative Likelihood Function






6





Cubergenetice @ 2003-201





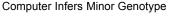
## Infer Minor Genotype





Visit Cybergenetics website for papers and presentations: http://www.cybgen.com/information

Visit Cybergenetics ISHI booth #311 to see a live computer demonstration of TrueAllele® Casework.








over no result



**Duplicate Amplifications** 





ightarrow 4.99 
ightarrow 5.25 
ightarrow 9.73





Trillion-fold increase in identification information